

### Deep River Proposed FY 2024-2025 Budget

# \$6,228,323

4.39% \$262,077

# Decrease of (\$25,165) since budget workshop #1

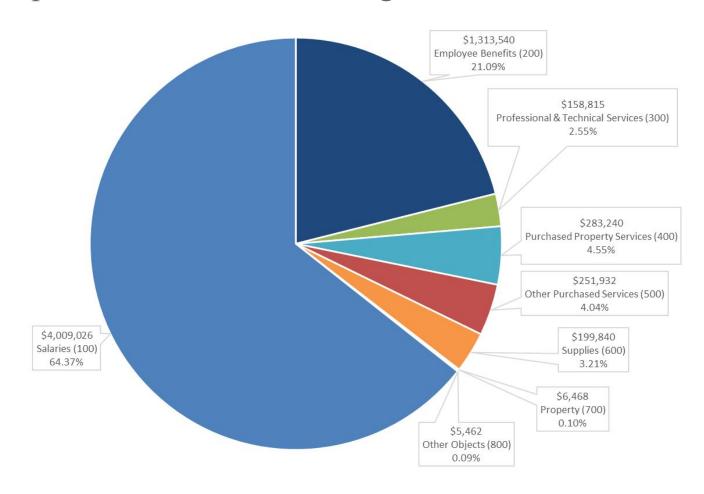
Description	Amount Presented January 31, 2024	Revised Amount February 28, 2024	Difference
Allocation of Supervision District, IN TOTAL	\$2,221,280	\$2,196,115	(\$25,165)

### Deep River Proposed FY 2024-2025 Budget

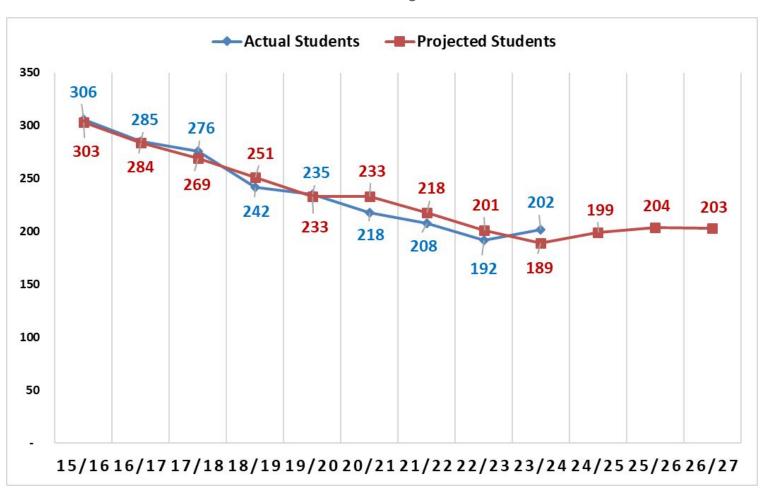
## Decrease of (\$25,165) since budget workshop #1

Description	Change
All Reductions a Result of Changes in the Allocations from Supervision Di	strict
Administrative Staff Turnover (5198, 5298) - STEP CHANGE	(\$1,927)
Supervision Nurse (5198, 5298) - <i>CUT</i>	(\$4,238)
Professional Development Programs (5398) - <i>REDUCED</i>	(\$732)
Curriculum Writing (5398) - <i>REDUCED</i>	(\$2,195)
Electronic Student Enrollment Software (5398) - CUT	(\$3,014)
Electronic Time & Attendance Software (5398) - CUT	(\$1,720)
PowerSchool Student Analytics (5398) - CUT	(\$2,927)
District-Wide Curriculum Audit (5398) - CUT	(\$3,659)
Transportation (5598) - CHANGE IN ESTIMATE	(\$4,753)
TOTAL REDUCTION	(\$25,165

### Deep River Proposed FY 2024-2025 Budget - \$6,228,323



### Deep River Enrollment Trends & Projections K-6



### Deep River Enrollment Trends & Projections K-6

	2017-2018 (Oct. 1, 2017)	2018-2019 (Oct. 1, 2018)	2019-2020 (Oct. 1, 2019)	2020-2021 (Oct. 1, 2020)	2021-2022 (Oct. 1, 2021)	2022-2023 (Oct. 1, 2022)	2023-2024 (Oct. 1, 2023)	2024-2025 (NESDEC)
K	30	29	34	21	32	27	32	18
1	33	27	28	26	22	30	27	31
2	39	34	23	29	28	26	33	29
3	43	37	37	25	28	27	29	36
4	32	41	37	35	24	24	28	28
5	44	33	42	38	35	22	25	30
6	55	41	34	44	39	36	22	27
Total K-6	276	242	235	218	208	192	196	199

### Deep River Class Sections and Sizes

Grade Level	2023-24 (Oct. 1, 2023)	Number of Sections	Class Size (Act. Oct.1, 2023)	2024-25 (NESDEC)	Number of Sections (Est.)	Class Size (Est.)
K	32	2	16/16	18 *	2	9/9
1	27	2	13/14	31	2	15/16
2	33	2	16/17	29	2	14/15
3	29	2	14/15	36	2	18/18
4	28	2	14/14	28	2	14/14
5	25	2	12/13	30	2	15/15
6	22	2	11/11	27	2	13/14

<sup>\*</sup> Updated kindergarten enrollment data is available as needed from building administration

### Summary of Total PreK-6 Educational Expenditures

	2023-2024 Approved	2024-2025 Proposed	% Increase (From PY Total)	\$ Increase
Deep River Elementary School	\$3,979,394	\$4,032,207	1.33%	\$52,813
Deep River Portion of Supervision District	\$1,986,851	\$2,196,115	10.53%	\$209,264
Total Expenditures Deep River PreK-6	\$5,966,245	\$6,228,323	4.39%	\$262,077

#### Average Daily Membership Calculation for the 2024 / 2025 Budget

<ul> <li>Average Daily Member</li> </ul>	rship based upon a	three-way allocation t	o the elementary districts	
	Chester	Deep River	Essex	Total
Total Students PreK - Grade 6	217	209	277	703
School Year 2024/2025	30.868%	29.730%	39.403%	
School Year 2023/2024	32.312%	28.691%	38.997%	
Change	-1.444%	1.039%	0.405%	

<ul> <li>Average Daily Member</li> </ul>	rship based upon a	four-way allocation to the	he districts		
	Chester	Deep River	Essex	Region 4	Total
Total Students PreK - Grade 12	217	209	277	725	1,428
School Year 2024/2025	15.196%	14.636%	19.398%	50.770%	
School Year 2023/2024	15.772%	14.004%	19.039%	51.185%	
Change	-0.576%	0.632%	0.359%	-0.415%	

### Major Budget Drivers & Cost Savings FY 2024-2025

### Contractual Changes

- Salary & Benefit Cost Increases
- Transportation
- Electricity Costs

#### New Initiatives

- Need Based Staff Requests Local & Supervision
- Full Day PreK Expansion Supervision
- District-Wide Studies & Consultations Supervision
- Indoor Air Quality Inspections

### Cost Savings

• Change in Health Plan Participation

### Deep River Elementary School - Capital Requests FY 2024-2025

#### Updated 1/31/2024

		School Year
Amount Requested:	Object	2024-2025
Music Riser & Storage Cart	5700	\$ 3,064
Studio Piano	5700	\$ 8,199
Classroom Furniture		
Bookshelves		
Desks - Grade 3		
Mailbox Cubbies		
Carpets	5700	\$ 9,271
Library Circulation Desk	5700	\$ 7,500
TOTAL FY 2024-2025 REQUEST		\$ 28,034
Prior Year FY 2023-2024 Approved Request		\$ 40,165

### Deep River Budget Timeline & Next Steps

- January 31, 2024 (Today) Deep River Budget Workshop #1
- February 5, 2024 Supervision District Budget Workshop #3
- February 12, 2024 Supervision District Public Budget Meeting
- February 28, 2024 (Tonight) Deep River Budget Workshop #2 *RESCHEDULED*
- March 18, 2024 Deep River Budget Workshop #3
- March 21, 2024 Deep River BOE Meeting Possible Vote to Approve 2024-2025 Deep River Budget for Presentation to Town
- TBD Present Deep River BOE 2024-2025 Budget to Deep River BOF/BOS
- TBD Present Deep River BOE 2024-2025 Budget at Public Hearing at Town Hall
- TBD Deep River Town Budget Vote
- May 16, 2024 Deep River BOE Meeting

#### **DEEP RIVER SCHOOL DISTRICT**

### **Deep River Elementary School**

2024-2025 Proposed Budget

Deep River Board of Education
Budget Workshop #2 - Wednesday, February 28, 2024



A Mission-Driven Learning Community with a PK-12 Line of Sight

Pat Maikowski, Chair - Deep River Board of Education Brian J. White, Superintendent of Schools Christen Papallo, Director of Pupil Services Sarah Brzozowy, Ed.D, Assistant Superintendent Josh Torchia, Principal Robert Grissom, Finance Director



### 2024-2025 Proposed Budget

#### **DEEP RIVER SCHOOL DISTRICT**

TABLE OF CONTENTS	PAGE
Deep River Elementary School	3
Mission and Strategic Goals	4
Deep River Elementary School Enrollment	5 - 6
Budget Summary Pie Chart	7
Budget Summary and Detail	8 - 13
Staffing Analysis	14 - 15



#### 2024-2025 School Year Budget Request

#### **DEEP RIVER SCHOOL DISTRICT**

The Deep River School District is part of a system of schools comprising the Chester, Deep River, Essex, and Region 4 school districts. The districts are governed by multiple Boards of Education and administered under the auspices of the Supervision District agreement. The Boards of Education are committed to providing a rigorous, challenging, and cohesive educational program with a PK-12 line of sight.

#### **Deep River Elementary School**

Deep River Elementary School The Deep River Elementary School is the only elementary school in the town of Deep River, Connecticut. The Deep River Elementary School has the charm of a small New England school. The school population consists of students from kindergarten through sixth grade. The main section of the school is housed in the original building, which previously served as the Deep River High School, which was completed in 1914. The building became an elementary school in 1952. Additions were made to the building in 1960 and 1971. The final renovation occurred in 1997 when a new gymnasium was added and the building was upgraded to meet all ADA (Americans with Disabilities Act) requirements.

The Deep River Elementary School continues to place an emphasis on improving student achievement. The staff has continued to focus their efforts on the implementation of the school wide action plans, which were developed as part of our school improvement plan. The goals focused on math as well as reading comprehension.

Priorities have also included updating curricula, maintaining small class sizes, and expanding opportunities for staff to collaborate and review student work. A new master schedule has been developed which allows for more time for the professional staff to collaborate, analyze data, and share student work. Over the past few years, significant funds have been made available to us to upgrade our library collection. Our flexible library schedule resulted in an increased level of team teaching between our librarian and classroom teachers.

The School Improvement Team Steering Committee developed a parent questionnaire, which was distributed to parents and reviewed by the team. Topics included academic rigor, communication, social development, safety, climate, recess, and lunch. A separate questionnaire was developed for the students.

Over the years, Deep River Elementary School has received enormous support from the community at large. School budgets have been supported which have allowed for small class sizes, curriculum expansion, and technology upgrades. The dedicated staff along with the support of the parent community has served, as a successful partnership for meeting the academic, social and emotional needs of the children.



#### 2024-2025 School Year Budget Request

#### **DEEP RIVER SCHOOL DISTRICT**

#### **FIVE YEAR STRATEGIC PRIORITIES 2023-2028**

The Chester, Deep River, Essex, and Regional School District No. 4 Boards of Education are presently engaged in a process to develop a set of Strategic Priorities which will guide the work of our schools for the 2023-2028 school years. While the Strategic Plan remains in development with the Boards of Education of Chester, Deep River, Essex, Regional School District No. 4, and the Supervisions District Committee, the agreed upon priorities are:

- 1. Teaching and Learning: To provide each student with high quality classroom instruction to promote successful student outcomes.
- 2. Culture and Climate: To partner with students, staff, and families to maintain a positive learning environment where every child is successful.
- 3. Finance and Operations: Develop and implement practices to ensure effective long-range, strategic financial and operational planning.

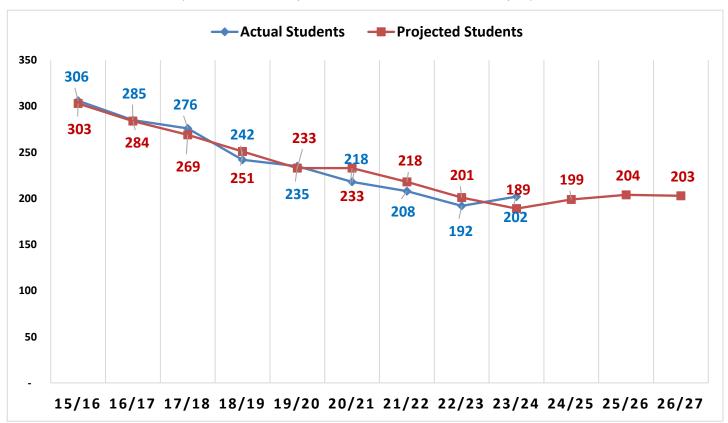


#### 2024-2025 School Year Budget Request

#### **DEEP RIVER SCHOOL DISTRICT**

#### **Deep River Elementary School**

Enrollment and Projections (Grades K-6) 2015/16 through 2026/27 (enrollment based upon SDE October 1 census PSIS report)



<sup>\*</sup>Pete Prowda projections used for years 14/15 through 18/19

<sup>\*</sup> Principal's projections used for year 19/20

<sup>\*</sup> NESDEC study for projections for 20/21-25/26



#### 2024-2025 School Year Budget Request

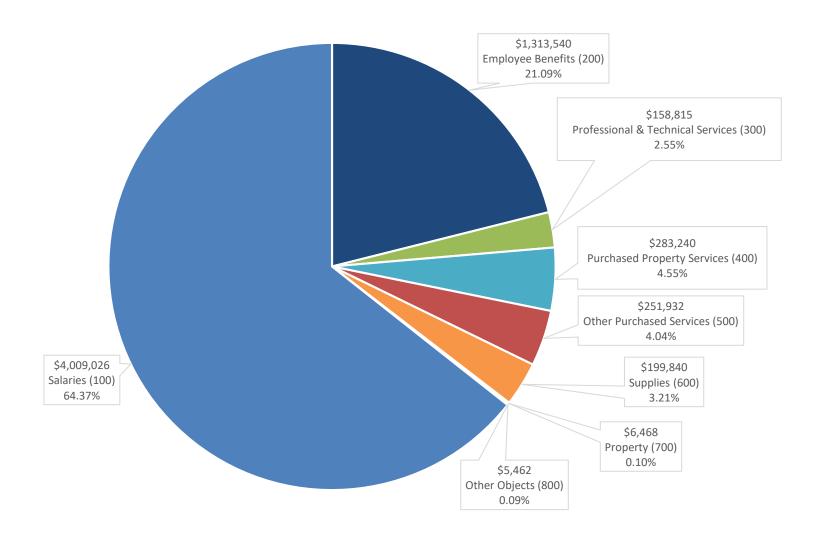
#### **DEEP RIVER SCHOOL DISTRICT**

#### **Deep River Elementary School Enrollment and Projections**

_	K	1	2	3	4	5	6	TOTAL	SECTIONS	CLASS SIZE
2019/20	34	28	23	37	37	42	34	235	14	16.8
2020/21	21	26	29	25	35	38	44	218	14	15.6
2021/22	32	22	28	28	24	35	39	208	14	14.9
2022/23	27	30	26	27	24	22	36	192	14	13.7
2023/24	32	28	35	29	30	26	22	202	14	14.4
Projected										
2024/25**	18	31	29	36	28	30	27	199	14	14.2

\*\*Note: all actual figures based on October 1st PSIS census report for resident students all projections based on NESDEC Study

# 2024-2025 Analysis of Requested Budget by Object Total Requested Budget: \$ 6,228,323



	2021-2022	2021-2022	2022-2023	2022-2023	2023-2024	2024-2025	% Change	\$ Change		
DUDGET CUMMADY	Approved	Actual	Approved	Actual	Approved	Requested	over 23/24	over 23/24	Object Description	
BUDGET SUMMARY EXPENDITURES BY OBJECT CODE	Budget	Expenses	Budget	Expenses	Budget	Budget			Object Description	
Salaries (100)	3,609,213	3,587,348	3,711,414	3,675,321	3,785,324	4,009,026	5.91%	223,702	Includes regular and extra compensatory wages for employees	
Employee Benefits (200)	1,198,264	1,187,048	1,193,877	1,179,861	1,224,568	1,313,540	7.27%	88,972	Contractual Benefits for employees including medical, life insurance, annuities and FICA/Medicare.	
Professional & Technical Services (300)	119,092	111,166	136,600	112,032	145,185	158,815	9.39%	13,630	Primarily legal, consulting, rehabilitative, and professional development services performed by outside contractors.	
Purchased Property Services (400)	274,759	251,745	252,323	245,812	258,549	283,240	9.55%	24,691	Expenditures from these accounts are used for upkeep and repairs of school buildings and equipment.	
Other Purchased Services (500)	229,098	202,553	214,691	195,377	220,867	251,932	14.06%	31,065	Expenditures from these accounts are used primarily for out-of-district transportation, communications, out of district tuition, travel, and conferences.	
Supplies (600)	142,406	146,495	171,481	160,230	173,710	199,840	15.04%	26,130	Includes supplies, materials, textbooks, utilities such as heating fuel.	
Property (700)	0	0	4,050	3,542	724	6,468	793.37%	5,744	Funds from these accounts are used for new and replacement equipment.	
Other Objects (800)	4,973	4,601	5,077	4,543	5,120	5,462	6.68%	342	These accounts are used to budget for professional memberships.	
TOTAL	5,577,805	5,490,955	5,689,512	5,576,717	5,814,047	6,228,323			Change Over 4.39%	
Additional Appropriation					152,198				\$262,077	
GRAND TOTAL	5,577,805	5,490,955	5,689,512	5,576,717	5,966,245	6,228,323	ı			

Object	Description	2021-2022 Approved	2021-2022 Actual	2021-2022 Surplus	2022-2023 Approved	2022-2023 Actual	2022-2023 Surplus	2023-2024 Approved	2024-2025 Requested	% Change Over 23/24	\$ Change Over 23/24
		Budget	Expenses	(Deficit)	Budget	Budget	(Deficit)	Budget	Budget	Budget	Budget
<b>OBJECT</b>	100 - SALARIES:							_			
5111	School Administration Salary	155,652	159,988	(4,336)	159,543	146,580	12,963	156,648	169,259	8.05%	12,611
5113	Teachers Salaries	1,301,766	1,305,959	(4,193)	1,353,175	1,337,844	15,330	1,411,086	1,465,373	3.85%	54,287
5114	Secretary Salaries	105,038	109,102	(4,064)	110,214	111,467	(1,253)	114,766	119,271	3.93%	4,505
5115	Custodian Salaries	165,850	169,379	(3,529)	174,368	176,551	(2,183)	179,684	188,870	5.11%	9,186
5116	Nurse Salary	53,847	62,031	(8,184)	55,267	60,930	(5,663)	57,292	59,610	4.05%	2,318
5118	Food Service Administrator Salary	16,017	14,271	1,746	16,228	43,732	(27,504)	16,910	17,502	3.50%	592
5118	Food Service Bookkeeper Salary	5,999	5,748	251	6,648	0	6,648	6,924	7,262	4.88%	338
5118	Cafeteria Salary	37,060	47,233	(10,173)	41,107	23,010	18,097	43,896	48,553	10.61%	4,657
5119	Para Educators Salaries	273,779	251,473	22,306	287,523	288,019	(496)	308,012	333,409	8.25%	25,397
5123	Substitute Teachers Salary	47,619	28,607	19,012	46,800	33,551	13,249	111,245	113,045	1.62%	1,800
5124	Substitute Secretary/Para-Educators/Cust	4,000	3,946	54	4,000	2,473	1,527	4,000	4,000	0.00%	0
5133	Coaches/Mentor/Extra-Curricular Salary	32,576	16,947	15,629	30,205	23,479	6,727	29,426	29,257	-0.57%	(169)
5134	Board Of Education Clerk/Secretary OT	600	1,509	(909)	600	1,809	(1,209)	0	600	100.00%	600
5135	Custodian Overtime	3,000	4,744	(1,744)	3,100	17,704	(14,604)	3,100	3,100	0.00%	0
5198	Supervision District	1,406,410	1,406,410	0	1,422,637	1,408,172	14,465	1,342,335	1,449,915	8.01%	107,580
TOTAL SAL	LARIES	3,609,213	3,587,348	21,866	3,711,414	3,675,321	36,093	3,785,324	4,009,026	5.91%	223,702
<b>OBJECT</b>	200 - EMPLOYEE BENEFITS:										
5210	Health Insurance	652,708	652,708	0	652,708	652,708	0	666,689	658,335	-1.25%	(8,354)
5212	Appropriation: Health Insurance Reserve I	20,571	20,571	0	0	0	0	0	0	100.00%	0
5214	Life Insurance	2,925	3,036	(111)	3,039	2,987	52	3,499	3,481	-0.51%	(18)
5223	FICA/Medicare	66,959	75,903	(8,944)	69,000	74,146	(5,146)	82,504	78,812	-4.47%	(3,692)
5250	Unemployment Compensation	5,000	151	4,849	5,000	39	4,962	5,000	5,000	0.00%	0
5260	Worker's Compensation	15,517	15,273	244	16,900	16,184	716	16,900	16,900	0.00%	0
5290	Other Employee Benefits	67,115	52,108	15,007	71,440	96,115	(24,675)	65,905	107,756	63.50%	41,851
5291	Annuities	2,512	2,339	173	2,600	2,740	(140)	3,456	4,421	27.92%	965
5298	Supervision District	364,958	364,958	0	373,190	334,941	38,249	380,615	438,834	15.30%	58,219
TOTAL EM	PLOYEE BENEFITS	1,198,264	1,187,048	11,217	1,193,877	1,179,861	14,016	1,224,568	1,313,540	7.27%	88,972

Object	t	Description	2021-2022	2021-2022	2021-2022	2022-2023	2022-2023	2022-2023	2023-2024	2024-2025	% Change	\$ Change
-		•	Approved	Actual	Surplus	Approved	Actual	Surplus	Approved	Requested	Over 23/24	Over 23/24
			Budget	Expenses	(Deficit)	Budget	Budget	(Deficit)	Budget	Budget	Budget	Budget
<b>OBJE</b>		00 - PURCHASED & TECHNICAL S	<b>ERVICES:</b>									
5322		<u>Professional Development</u>										
		Professional Development										
		School-Wide Enrichment Program	5,888	645	5,243	4,864	4,516	348	5,375	4,275	-20.47%	(1,100)
		Staff Training	0	0	0	0	0	0	0	0	100.00%	0
		Teacher Course Reimbursement	7,050	4,383	2,667	23,376	4,545	18,831	35,820	32,600	-8.99%	(3,220)
		TOTAL PROFESSIONAL DEVELOPMEN	12,938	5,028	7,910	28,240	9,061	19,179	41,195	36,875	-10.49%	(4,320)
5330		Other Professional Services										
		Health	400	0	400	400	0	400	400	400	0.00%	0
	2135	Testing & Therapy	23,997	23,507	490	24,419	20,532	3,887	17,106	17,596	2.86%	490
		Building Study	7,358	0	7,358	0	0	0	0	0	100.00%	0
	2310	BOE / Legal and Audit	25,000	33,232	(8,232)	25,000	29,897	(4,897)	27,500	32,500	18.18%	5,000
		TOTAL OTHER PROFESSIONAL SERVI	56,755	56,739	16	49,819	50,429	(610)	45,006	50,496	12.20%	5,490
5398		Supervision District	49,399	49,399	0	58,541	52,541	6,000	58,984	71,444	21.12%	12,460
		CHASED & TECHNICAL SERVICES	119,092	111,166	7,926	136,600	112,032	24,569	145,185	158,815	9.39%	13,630
IOIAL	_ PURC	HASED & TECHNICAL SERVICES	119,092	111,100	7,920	130,000	112,032	24,569	145,165	158,815	9.39%	13,630
OBJE	ECT 40	00 - PURCHASED PROPERTY SER	VICES:									
5411		Water	6,500	6,042	458	6,500	6,335	165	6,200	6,400	3.23%	200
5412		Electricity	42,642	48,164	(5,522)	45,451	41,336	4,115	49,000	62,815	28.19%	13,815
5413		Town Energy Efficiency Project Loan	26,733	26,000	733	26,733	26,000	733	26,000	26,000	0.00%	0
5430		Repairs & Maintenance										
	1101	Art	0	0	0	60	61	(1)	0	150	100.00%	150
	1108	Mathematics	0	0	0	0	0	0	800	0	-100.00%	(800)
	1109	Music	1,600	1,599	1	1,600	1,578	22	2,875	2,100	-26.96%	(775)
	1207	Technology	2,500	1,827	673	0	0	0	3,000	6,500	116.67%	3,500
	2134	Health	80	80	0	90	75	15	2,785	85	-96.95%	(2,700)
	2222	Library Media Center	495	511	(16)	495	0	495	495	0	-100.00%	(495)
	2223	Audio Visual	0	0	0	0	0	0	0	857	100.00%	857
	2410	Principal's Office	400	0	400	1,000	0	1,000	0	1,000	100.00%	1,000
	2600	Security	800	575	225	2,265	625	1,640	2,000	250	-87.50%	(1,750)
	2600	Plant Operations	100,261	93,829	6,433	102,137	94,848	7,289	97,205	106,326	9.38%	9,121
		TOTAL REPAIRS & MAINTENANCE	106,136	98,420	7,716	107,647	97,187	10,460	109,160	117,268	7.43%	8,108
5440		Leases	88,000	68,371	19,629	62,299	71,640	(9,341)	64,100	65,456	2.12%	1,356
5498		Supervision District	4,748	4,748	0	3,693	3,315	378	4,089	5,301	29.65%	1,212
		CHASED PROPERTY SERVICES	274,759	251,745	23,014	252,323	245,812	6,510	258,549	283,240	9.55%	24,691
	5		2. 1,700	201,710	20,017	202,020	210,012	0,010	200,0 10	250,2 70	0.0070	2-1,001

Objec	ct	Description	2021-2022	2021-2022	2021-2022	2022-2023	2022-2023	2022-2023	2023-2024	2024-2025	% Change	\$ Change
			Approved	Actual	Surplus	Approved	Actual	Surplus	Approved	Requested	Over 23/24	Over 23/24
			Budget	Expenses	(Deficit)	Budget	Budget	(Deficit)	Budget	Budget	Budget	Budget
OBJ	ECT 5	00 - OTHER PURCHASED SERVIC	ES:									
5511		Out-of-District Transportation										
	1270	Out-of-District Transportation	0	0	0	0	0	0	0	0	100.00%	0
	1270A	Excess Cost Reimb.	0	0	0	0	0	0	0	0	100.00%	0
		TOTAL OUT OF DISTRICT TRANSPORT	0	0	0	0	0	0	0	0	100.00%	0
5515		Field Trips	5,050	109	4,941	7,897	7,586	311	6,046	8,304	37.35%	2,258
5520		Comprehensive Insurance	41,989	20,624	21,365	22,850	19,747	3,103	22,850	20,000	-12.47%	(2,850)
5530		Communications	7,500	7,826	(326)	6,427	10,067	(3,640)	6,427	10,808	68.17%	4,381
5540		Advertising	0	0	0	500	0	500	500	500	0.00%	0
5561		Tuition										
	1270	Out-of-District Tuition	0	0	0	0	0	0	0	0	100.00%	0
	1270A	Excess Cost Reimb.	0	0	0	0	0	0	0	0	100.00%	0
		TOTAL TUITION	0	0	0	0	0	0	0	0	100.00%	0
5580		Travel & Conference										
		Health	250	145	105	250	0	250	300	300	0.00%	0
		Staff Training Services	880	1,245	(365)	3,336	2,223	1,113	1,890	2,130	12.70%	240
	4101	Administrator	1,000	175	825	1,000	996	4	1,000	2,000	100.00%	1,000
		TOTAL TRAVEL & CONFERENCES	2,130	1,390	740	4,586	3,219	1,368	3,190	4,430	38.87%	1,240
5598		Supervision District	172,429	172,429	0	172,431	154,758	17,673	181,854	207,890	14.32%	26,036
TOTA	L OTH	ER PURCHASED SERVICES	229,098	202,553	26,545	214,691	195,377	19,315	220,867	251,932	14.06%	31,065

Objec	t	Description	2021-2022	2021-2022	2021-2022	2022-2023	2022-2023	2022-2023	2023-2024	2024-2025	% Change	\$ Change
			Approved	Actual	Surplus	Approved	Actual	Surplus	Approved	Requested	Over 23/24	Over 23/24
			Budget	Expenses	(Deficit)	Budget	Budget	(Deficit)	Budget	Budget	Budget	Budget
	<u>ECT 6</u>	00 - SUPPLIES:										
5610		General Supplies	9,680	8,897	783	10,150	10,516	(366)	10,890	12,255	12.53%	1,365
5610		BOE Staff Recognition Materials	0	0	0	0	0	0	0	1,500	100.00%	1,500
5611		Instructional Materials:										
	1101		4,590	4,448	142	3,924	3,785	139	4,167	4,553	9.26%	386
		Language Arts	2,388	2,369	19	3,283	3,283	0	2,807	3,737	33.13%	930
	1104	Foreign Language (FLES)	193	68	124	193	193	0	200	416	108.00%	216
	1107	Kindergarten	989	977	12	1,384	1,154	230	1,692	1,350	-20.21%	(342)
		Mathematics	7,039	7,005	35	5,688	5,127	561	6,391	15,618	144.37%	9,227
	1109	Music	1,540	1,399	141	248	247	1	1,930	2,063	6.89%	133
	1110	Physical Education	2,015	554	1,461	1,520	1,525	(5)	2,250	0	-100.00%	(2,250)
	1111	Reading	8,505	8,385	120	16,690	16,315	375	22,818	12,759	-44.08%	(10,059)
	1112	Science	2,687	2,613	74	2,157	2,127	30	3,023	2,691	-10.98%	(332)
	1113	Social Studies	3,310	3,031	280	1,892	1,817	75	1,450	3,753	158.84%	2,303
	1207	Technology	7,168	5,483	1,685	11,514	9,852	1,662	11,459	11,272	-1.63%	(187)
	1190	General Instruction	12,500	11,738	762	12,500	11,966	534	12,500	12,000	-4.00%	(500)
	1210	Extracurricular Activities	0	0	0	0	0	0	0	1,425	100.00%	1,425
	1215	Special Education	2,474	2,455	19	1,816	1,550	266	3,437	6,489	88.80%	3,052
	2134	Health	2,300	1,747	553	1,600	1,210	390	2,405	4,751	97.55%	2,346
	2222	Library	950	842	108	1,150	1,152	(2)	730	1,360	86.30%	630
	2223	Audio Visual	712	712	0	772	713	59	780	857	9.87%	77
		TOTAL INSTRUCTIONAL MATERIALS	59,359	53,824	5,536	66,331	62,016	4,315	78,039	85,095	9.04%	7,056
5613		Operations Maintenance Supplies	10,323	10,324	(1)	11,775	11,175	600	11,775	11,775	0.00%	0
5624		Natural Gas	27,500	38,772	(11,272)	37,500	35,444	2,056	37,000	37,000	0.00%	0
5640		Periodicals	347	233	114	347	132	215	276	310	12.32%	34
5641		Textbooks & Workbooks										
		Language Arts	0	0	0	0	0	0	500	0	-100.00%	(500)
		Mathematics	350	190	160	1,223	0	1,223	80	1,450	1712.50%	1,370
		Music	0	0	0	1,395	1,397	(2)	500	0	-100.00%	(500)
	1111	Reading	9,500	9,494	6	14,876	14,699	177	46	17,890	38791.30%	17,844
		Science	0	0	0	0	0	0	4,172	0	-100.00%	(4,172)
		Social Studies	0	0	0	0	0	0	1,566	1,420	-9.32%	(146)
	1215	Special Education	0	0	0	3,453	2,880	573	1,713	0	-100.00%	(1,713)
		TOTAL TEXTBOOKS & INSTRUCTION N	9,850	9,684	166	20,947	18,976	1,971	8,577	20,760	142.04%	12,183
5642		Library & Professional Books	9,263	8,678	E0E	0.662	8,719	944	9,649	9,975	3.38%	326
5698		Supervision District			585	9,663						
	Leur	· ·	16,084	16,084	(4.000)	14,768	13,253	1,514	17,504	21,170	20.94%	3,666
IUIA	L SUPF	'LIES	142,406	146,495	(4,089)	171,481	160,230	11,250	173,710	199,840	15.04%	26,130

Objec	t	Description	2021-2022 Approved Budget	2021-2022 Actual Expenses	2021-2022 Surplus (Deficit)	2022-2023 Approved Budget	2022-2023 Actual Budget	2022-2023 Surplus (Deficit)	2023-2024 Approved Budget	2024-2025 Requested Budget	% Change Over 23/24 Budget	\$ Change Over 23/24 Budget
OBJE	ECT 7	<u>00 - PROPERTY:</u>										
5730		<u>Equipment</u>										
	1101	Art	0	0	0	3,202	2,796	406	0	1,577	100.00%	1,577
	1107	Kindergarten	0	0	0	448	308	140	0	1,647	100.00%	1,647
	1109	Music	0	0	0	0	0	0	0	0	100.00%	0
	1110	Physical Education	0	0	0	0	0	0	0	1,470	100.00%	1,470
	1190	General Instructional Equipment	0	0	0	400	438	(38)	224	224	0.00%	0
	1215	Special Education	0	0	0	0	0	0	0	1,250	100.00%	1,250
	2134	Health	0	0	0	0	0	0	200	0	-100.00%	(200)
	2222	Library	0	0	0	0	0	0	300	300	0.00%	0
		TOTAL EQUIPMENT	0	0	0	4,050	3,542	508	724	6,468	793.37%	5,744
5798		Supervision District	0	0	0	0	0	(0)	0	0	100.00%	0
TOTA	L PRO	PERTY	0	0	0	4,050	3,542	508	724	6,468	793.37%	5,744
OB.IF	CT 8	00 - OTHER OBJECTS:	-									
5810		Dues & Fees	-									
33.0	2134	Health/Nurse	141	0	141	145	0	145	145	148	2.07%	3
	2222	Library	162	30	132	232	30	202	202	205	1.49%	3
	2410	School Dues: Institutional Membership	3,303	3,204	99	3,303	3,259	44	3,303	3,548	7.42%	245
		TOTAL DUES & FEES	3,606	3,234	372	3,680	3,289	391	3,650	3,901	6.88%	251
5898		Supervision District	1,367	1,367	0	1,397	1,254	143	1,470	1,561	6.18%	91
TOTAL	L OTHI	ER OBJECTS	4,973	4,601	372	5,077	4,543	534	5,120	5,462	6.68%	342
		TOTAL	5,577,805	5,490,955	86,850	5,689,512	5,576,717	112,795	5,814,047	6,228,323	7.13%	414,275
		Additional Appropriation							152,198			
		GRAND TOTAL	5,577,805	5,490,955	86,850	5,689,512	5,576,717	112,795	5,966,245	6,228,323	4.39%	262,077

#### **DEEP RIVER ELEMENTARY STAFFING ANALYSIS**

		20-21 Approved	21-22 Approved	22-23 Approved	23-24 Approved	24-25 Request	Adjustments
<b>Position</b>	<u>Description</u>						
5111	Administrators	1.0	1.0	1.0	1.0	1.0	0.0
5113	Teachers						
	Kindergarten	2.0	2.0	2.0	2.0	2.0	0.0
	1st Grade	2.0	2.0	2.0	2.0	2.0	0.0
	2nd Grade	2.0	2.0	2.0	2.0	2.0	0.0
	3rd Grade	2.0	2.0	2.0	2.0	2.0	0.0
	4th Grade	2.0	2.0	2.0	2.0	2.0	0.0
	5th Grade	2.0	2.0	2.0	2.0	2.0	0.0
	6th Grade	2.0	2.0	2.0	2.0	2.0	0.0
	Math Coach	1.0	1.0	1.0	1.0	1.0	0.0
	Reading Consultant	1.5	1.5	1.5	1.5	1.5	0.0
	Specials (Art, Music, PE)	0.6	0.6	0.6	0.6	0.6	0.0
	Total Teachers	17.1	17.1	17.1	17.1	17.1	0.0
5114	Secretaries	2.0	2.0	2.0	2.0	2.0	0.0
5115	Custodians	3.0	3.0	3.0	3.0	3.0	0.0
5116	Nurse	1.0	1.0	1.0	1.0	1.0	0.0
5119	Para-educators / Teacher Assistant						
	Special Education	8.5	9.5	9.5	9.5	9.5	0.0
	TLC	1.9	1.9	1.9	1.9	1.9	0.0
	Kindergarten	1.2	1.2	1.2	1.2	1.2	0.0
	Total Para-educators/Teacher Asst	11.6	12.6	12.6	12.6	12.6	0.0
5124	Building Substitutes	0.0	0.0	0.0	1.0	1.0	0.0
	TOTALS	35.7	36.7	36.7	37.7	37.7	0.0

GRANT FU	NDED						
<b>Position</b>	<u>Description</u>						
5119	Para-educators / Teacher Assistant						
	Special Education	1.0	1.0	1.0	1.0	1.0	0.0
	TLC/ELL	2.5	2.5	2.5	2.5	2.5	0.0
	Psychological Services	0.0	0.0	0.5	0.5	0.0	-0.5
5124	Building Substitutes	1.0	1.0	1.0	0.0	0.0	0.0
	TOTAL GRANT FUNDED	4.5	4.5	5.0	4.0	3.5	-0.5
SUPERVISI	ION FUNDED						
<b>Position</b>	<u>Description</u>						
5113	Teachers						
	Art	0.8	0.8	0.8	0.8	0.8	0.0
	Music (General & Instrumental)	1.6	1.6	1.6	1.6	1.6	0.0
	Physical Education	0.8	0.8	0.8	0.8	0.8	0.0
	FLES	0.7	0.7	0.7	0.7	0.7	0.0
	Media Specialist	1.0	1.0	1.0	1.0	1.0	0.0
	Special Education	3.5	3.5	3.5	3.5	3.5	0.0
	Speech/Language	1.0	1.0	1.0	1.0	1.0	0.0
	Social Worker	1.0	1.0	1.0	1.0	1.0	0.0
	Psychological Services	0.5	0.5	0.5	0.5	1.0	0.5
	Occupational & Physcial Therapy	0.2	0.2	0.2	0.2	0.2	0.0
	Behavior Analyst (BCBA)	0.2	0.2	0.2	0.2	0.2	0.0
	Total Teachers	11.3	11.3	11.3	11.3	11.8	0.5
5119	Para-educators						
	Special Education	0.00	0.00	0.00	0.00	0.00	0.0
5120	Network Technicians	1.00	1.00	1.00	1.00	1.00	0.0
	TOTAL SUPERVISION FUNDED	12.3	12.3	12.3	12.3	12.8	0.5